
PMEX UPDATE





The scrip is trading below its 50DMA. The RSI resides at 49.

	BRENT	01311.0	SELL				
OiL	DKENI	RISK	Entry	Stoploss	Take Profit		
	75.94	-0.20%	77.4 - 76.29	78.12	75.45 - 74.82		

The scrip is trading below its 50DMA. The RSI resides at 50.

Entry Stoploss Take Profit	(Matha	GOLD	RISK	SELL				
1.000 = 0	1 U E 9,638			Entry	Stoploss	Take Profit		
1,960.50 -0.09% 1967 - 1964 1,975.1 1953 - 1950	NO SECTION AND ADDRESS OF THE PERSON ADDRESS OF THE PERSON AND ADDRESS OF THE PERSON ADDRESS OF THE PERSON AND ADDRESS OF THE PERSON AND ADDRESS OF	,960.50	-0.09%	1967 - 1964	1,975.1	1953 - 1950		

The scrip is trading below its 50DMA. The RSI resides at 44.

1	GAS	MERCA	BUY				
	GAS	RISK	Entry	Stoploss	Take Profit		
(')	2.66	0.04%	2.6 - 2.62	2.55	2.7 - 2.8		

The scrip 4-hourly 50MA support resides at 2.310. while RSI stands at 66.

PLATINU	DI ATINI INA		SELL				
	RISK	Entry	Stoploss	Take Profit			
	972.1	-0.73%	986 - 980	993.67	965 - 960		

The scrip is trading below its 200DMA. The RSI resides at 33.

	SILVER	MERCA	SELL			
eg Fine SI VER 1 ODZCE	SILVER	RISK	Entry	Stoploss	Take Profit	
	23.97	-0.20%	24.2 - 24.1	24.40	23.74 - 23.68	

The scrip is trading below its 50DMA. The RSI resides at 50.

	COPPER	-0.34%	BUY				
			Entry	Stoploss	Take Profit		
	3.85		3.83 - 3.84	3.80	3.88 - 3.9		

Copper Futures has 50DMA support near 3.8307. RSI stands at 55.

\sim	COTTON	MERITA	SELL				
(4)	COTTON	RISK	Entry	Stoploss	Take Profit		
W	79.91	-0.24%	81.5 - 80.6	81.99	79 - 77.5		

The scrip has 50DMA at 82.16. The RSI stands at 39.

	DOW	MESTA	SELL			
		RISK	Entry	Stoploss	Take Profit	
	34,480	-0.40%	34700 - 34600	34,851	34312 - 34229	

The scrip has 50DMA support at 33715. RSI stands at 63.

The index has 50 DMA support at 4209.RSI stands near 74.

Abbasi and Company (Private) Limited

S&P 500

Entry

Stoploss

Take Profit

4,442

-0.28%

4470 - 4457

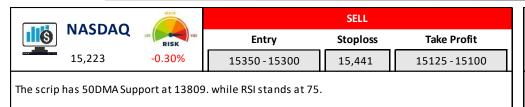
4,492

4420 - 4411

^{*} The risk meter is the graphical representation of the probability of the success of the trading signal.

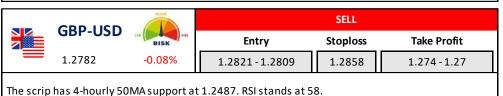
PMEX UPDATE





	USD-JPY	-	BUY					
	ו אנ-ענט	RISK	Entry	Stoploss	Take Profit			
	141.87	0.04%	141 - 141.5	140.52	142.17 - 142.25			
The scrip has 200DMA at 137.23.RSI stands near 68.								

FUR UCD	LON RISK MAR	SELL						
EUR-USD		Entry	Stoploss	Take Profit				
1.0926	0.04%	1.0955 - 1.0938	1.0983	1.0879 - 1.085				
The scrip has 4-hourly 200MA support at 1.0829 while RSI stands at 74.								



Major Headlines

Oil prices dip as markets weigh China rate cut, weak economic Dow futures trade lower after public holiday outlook

* The risk meter is the graphical representation of the probability of the success of the trading signal.

signs of tighter supply from Saudi Arabian production see more...

Gold trades sideways, copper dips as China cuts rates

Gold prices moved little on Tuesday as markets awaited more yields dribble amid full markets fell slightly after China cut its lending benchmark for the first early Tuesday, falling from a multi-day peak of 142.25 to time in 10 months. China trimmed its benchmark loan prime 142.00 by the press time. That said, the Yen pair previously up a slowing economic rebound in the country. But the see more... retreating on the mixed catalysts. see more...

Stock futures ticked lower on Monday evening, following a Oil prices retreated in Asian trade on Tuesday as investors public holiday as investors looked ahead to key speeches from weighed another interest rate cut in China against increasing Fed officials and FOMC members throughout the week. By pessimism over its economic prospects this year, while caution 18:20 ET (22:20 GMT), Dow Jones futures fell 0.3%, while S&P over U.S. monetary policy also persisted. Both contracts 500 futures and Nasdag 100 futures lost 0.2% apiece. Ahead in retreated on Monday after concerns over China largely offset Tuesday's trade, market participants will be closely monitoring of 1.0910/1.0970. EUR then traded between 1.0905 and preliminary building permits, housing starts, and see more...

EUR/USD: Room for further upside - UOB

Economist Lee Sue Ann and Markets Strategist Quek Ser Leang at UOB Group suggest there is still scope for EUR/USD to advance further in the near term. We indicated vesterday that "the current price movements appear to be part of a consolidation phase" and we expected EUR to trade in a range 1.0946. The price actions still appear to be see more...

USD/JPY eases after refreshing yearly top above 142.00 as GBP/USD struggles to justify hawkish BoE concerns below 1.2800, Fed bets, UK inflation eyed

cues on U.S. monetary policy this week, while copper prices USD/JPY pares intraday gains at the seven-month high amid GBP/USD remains defensive near 1.2780 as it struggles to justify the hawkish concerns about the Bank of England (BoE) ahead of the UK's inflation data. That said, the recently mixed rate (LPR) by 10 basis points across the board - a move that cheered the US Dollar run-up and an upbeat start of the week concerns about the Federal Reserve (Fed) also prod the Pound was largely expected by markets - as Beijing struggles to shore by the Treasury bond yields to refresh the yearly top before Sterling traders as it struggles to extend the previous day's Uturn from the highest levels since April 2022. see more...

Abbasiand Company (Private) Limited

ECONOMIC CALENDAR



Event	Dates	Time	Currency	Importance	Actual	Forecast	Previous
United States - Juneteenth	19-Jun-23			Holiday			
Building Permits (May)	20-Jun-23	5:30 PM	USD	High Volatility		1.425M	1.417M
CPI (YoY) (May)	21-Jun-23	11:00 AM	GBP	High Volatility		8.50%	8.70%
Fed Chair Powell Testifies	21-Jun-23	7:00 PM	USD	High Volatility		0.3070	0.7070
China - Dragon Boat Festival	22-Jun-23			Holiday			
China - Dragon Boat Festival	22-Jun-23			Holiday			
BoE Interest Rate Decision (Jun)	22-Jun-23	4:00 PM	GBP	High Volatility		4.75%	4.50%
BOE Inflation Letter	22-Jun-23	5:00 PM	GBP	High Volatility			
Initial Jobless Claims	22-Jun-23	5:30 PM	USD	High Volatility		260K	262K
Existing Home Sales (May)	22-Jun-23	7:00 PM	USD	High Volatility		4.25M	4.28M
Fed Chair Powell Testifies	22-Jun-23	7:00 PM	USD	High Volatility			
Crude Oil Inventories	22-Jun-23	8:00 PM	USD	High Volatility		1.873M	7.919M
China - Dragon Boat Festival	23-Jun-23			Holiday			
China - Dragon Boat Festival	23-Jun-23			Holiday			
Manufacturing PMI	23-Jun-23	1:30 PM	GBP	High Volatility		46.8	47.1
Services PMI (Jun)	23-Jun-23	6:45 PM	USD	High Volatility		54	54.9

Source: Investing.com

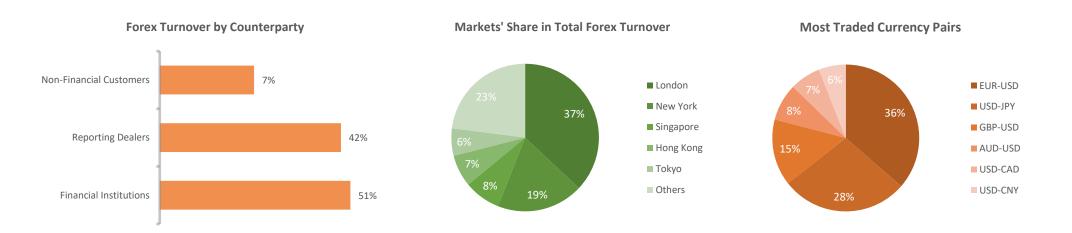
Abbasiand Company (Private) Limited

FOREX MARKETS' STATISTICS





Note: This chart shows the normal forex trading times of all the major forex trading centers across the globe in Pakistan Standard Time.



Sources: ACPL Research, Forexmarkethours, Dailyfx, Ig

Abbasiand Company (Private) Limited

DISCLAIMER

This report has been prepared by Abbasi and Company (Private) Limited and is provided for information purposes only. Abbasi and Company (Private) Limited (ACPL) is engaged in brokerage business of commodities futures in Pakistan and to provide the trading/ execution facility on Pakistan Mercantile Exchange (PMEX). There is risk of loss in trading in derivatives (futures). The author, directors and other employees of Abbasi and Company (Private) Limited and its affiliates cannot be held responsible for any loss in trading. Futures; futures on margin carries a high level of risk and may not be suitable for all investors. The high degree of leverage can work against the investor/ traders. Before deciding to invest in Commodity derivatives, you should carefully consider your investment objectives, level of experience, and risk appetite. The possibility exists that you could sustain a loss of some or all of your initial investment and therefore you should not invest money that you cannot afford to lose. You should be aware of all the risks associated with futures trading in commodities and other financial products. We take no responsibility for any loss made in investment on any instruments through us. In any event Abbasi and Company (Private) Limited, its affiliates, agents will not be liable to anyone for any loss made or action taken for investment/ trading. Abbasi and Company (Private) Limited, its affiliates, directors and employees cannot be held responsible for any loss in trading due to any problem in connectivity; failure of system; technical problem in the software or any other reason whatever.

All the reports/ recommendations/ trading calls/ opinions are advisory in nature and contains the opinions of the author, which are not to be construed as investment advices. The author, directors and other employees of Abbasi and Company (Private) Limited and its affiliates cannot be held responsible for the accuracy of the information presented herein or for the results of the positions taken based on the opinion

Derivatives trading involve substantial risk. The valuation of the underlying may fluctuate, and as a result, clients may lose their entire original investment. In no event should the content of this research report be construed as an express or an implied promise, guarantee or implication by, or from, Abbasi and Company (Private) Limited that you will profit or that losses can, or will be, limited in any manner whatsoever. Past results are no indication of future performance. The information provided in this report is intended solely for informative purposes and is obtained from sources believed to be reliable. Information is in no way guaranteed. No guarantee of any kind is implied or possible where projections of future conditions are attempted. Investments in securities market are subject to market risks, read all the related documents carefully before investing.

All rights reserved by Abbasi and Company (Private) Limited. This report or any portion hereof may not be reproduced, distributed, or published by any person for any purpose whatsoever. Nor can it be sent to a third party without prior consent of Abbasi and Company (Private) Limited. Action could be taken for unauthorized reproduction, distribution, or publication.

The research analyst, primarily involved in the preparation of this report, certifies that (1) the views expressed in this report accurately reflect his/her personal views about the subject commodity/index /currency pair and (2) no part of his/her compensation was, is or will be directly or indirectly related to the specific recommendations or views expressed in this report.

DISCLOSURE

Following exchange rates are used to convert investment and profit values:

- USD/PKR: 287.6
- JPY/PKR: 2.03

To arrive at our Target Price, Abbasi & Company (Private) Limited uses following methods:

- Technical Analysis
- Fundamental Analysis

Furthermore, profit and returns are inclusive of all expenses including PMEX Fee, ACPL Fee & Sales Tax

RESEARCH DISSEMINATION POLICY

Abbasi & Company (Private) Limited endeavors to make all reasonable efforts to disseminate research to all eligible clients in a timely manner through either physical or electronic distribution such as email, fax mail etc. Nevertheless, all clients may not receive the material at the same time.

PREPARED BY

Muhammad Salman Phone: (+92) 42 38302028 Ext: 116

EXI: 110

Email: salman@abbasiandcompany.com

RESEARCH DEPARTMENT

6 - Shadman, Lahore Phone: (+92) 42 38302028; Ext: 116, 117 Email: research@abbasiandcompany.com web: www.abbasiandcompany.com

HEAD OFFICE

6 - Shadman, Lahore Phone: (+92) 42 38302028 Email: support@abbasiandcompany.com web: www.abbasiandcompany.com